WARRANTY





PAIR OF FLOOR SUPPLY UNIONS FOR EXPOSED TUB FILLERS


ROHL Perrin & Rowe® Bath

U.6388

FEATURES COLORS/FINISHES

- 1/2" female NPT connection
- Integrated shut-off valve
- Separate rough and trim
- U.6399 3" extension unions available to lift height of filler valve
- Polished Nickel
- Satin Nickel
- Inca Brass
- English Bronze
- Polished Chrome
- Limited Lifetime



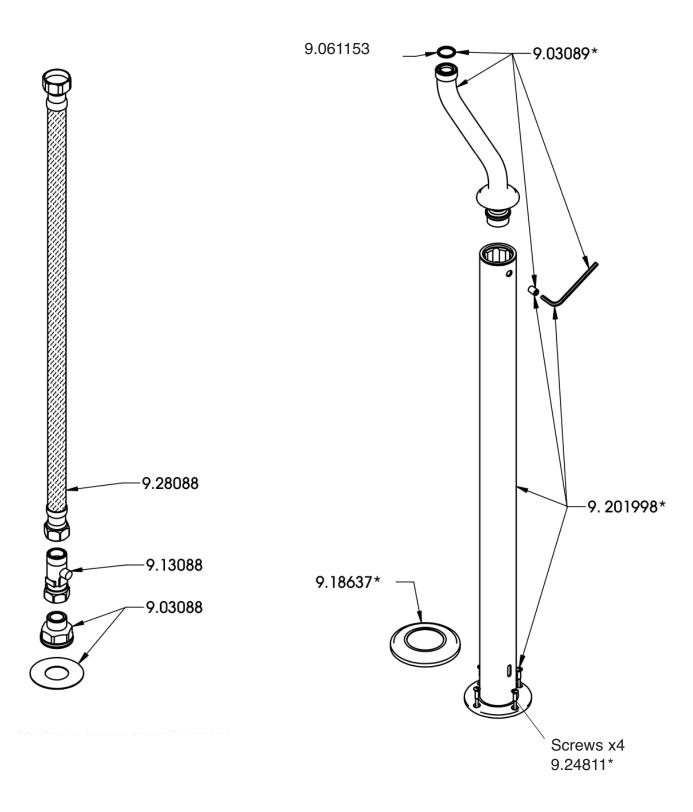


Consult your local ROHL showroom for additional information and specifications. For complete warranty details and a list of showrooms, go to www.rohlhome.com.

Ø3 ¹/4"



U.6388 Spare Parts

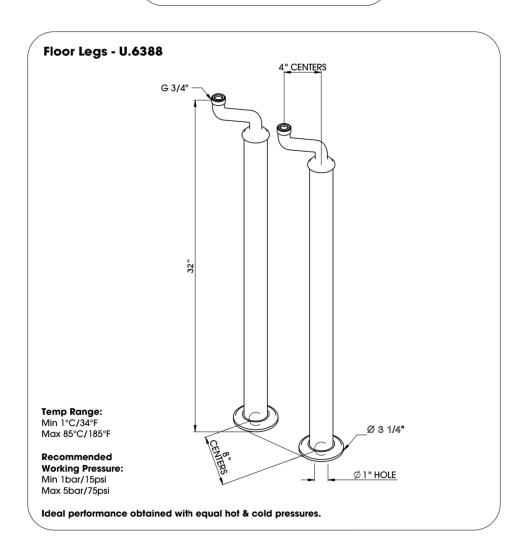




U.6388 Installation Guide Page 1



Floor Legs For Tub/Shower Mixer





U.6388 Installation Guide Page 2

The Bathroom Collection Installation & User Guide

Congratulations on the purchase of your Perrin & Rowe Product. Correctly installed and with sensible care, this product will give you many years of trouble free service.

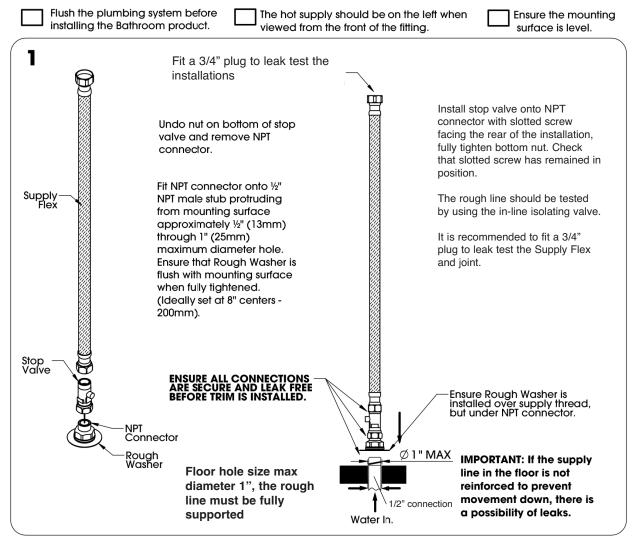
IMPORTANT INFORMATION

Before you proceed... We recommend you engage the services of a registered plumber to install this product.

For ease of possible future servicing, we also recommend the fitting of conveniently placed isolating valves

In addition to the guide below it is essential that the written information overleaf is carefully read and understood.

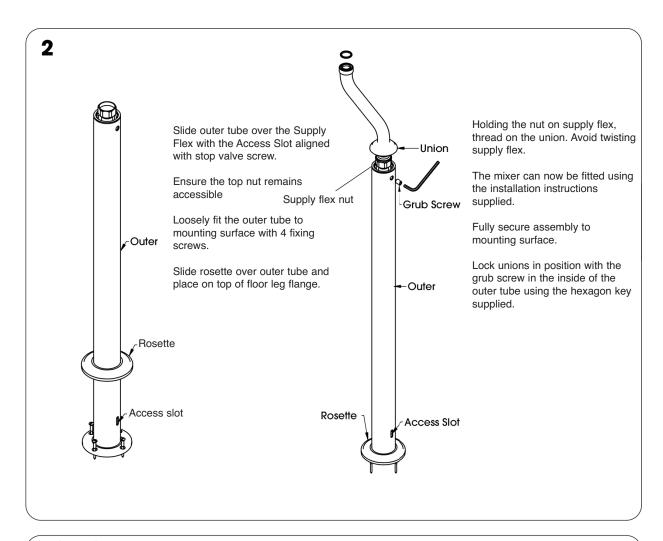
Preparation Check Box for Installer



Consult your local ROHL showroom for additional information and specifications. For complete warranty details and a list of showrooms, go to www.rohlhome.com.



U.6388 Installation Guide Page 3



BEFORE USE

- Carefully check the installation for leaks, internal leaks will be noticable through the Access Slot.
- If further building work is to be carried out in the vicinity, cover the tap to avoid damaging the finish.
- Please ensure that the installation complies with local plumbing codes.

CARE & MAINTENANCE

Wipe down after use to avoid water spotting and mineral build up.

Occasional cleaning with warm soapy water, followed by a polish with a soft cloth is all that is required to keep the plated finish in good condition.

Do not use proprietary abrasive liquids, powders, or pads to clean the shower. Do not use any products with ammonia bleach or limescale remover. You will damage the plated finish and void your guarantee.

Consult your local ROHL showroom for additional information and specifications. For complete warranty details and a list of showrooms, go to www.rohlhome.com.