NAMEEK'S

Features

- Solid brass rough-in valve included.
- 9" rain shower head.
- 2-way concealed diverter (2 water outlets).
- Pressure balance cartridge.
- Ceramic disc technology.
- Sleek hand shower.
- 28" sliding rail included.
- 1/2" NPT inlets and outlets (compatible with US plumbing connections)

Installation

• Wall mounted installation.

Included Pieces

- Shower arm with flange. (Remer 342US-CR)
- 9" shower head. (Remer 356S)
- 2-way shower diverter with rough-in valve. (Remer Q09US-CR)
- Hand shower. (Remer 317SS-CR)
- Flexible shower hose. (Remer 333CNX150-CR)
- Water connection. (Remer 309SUS-CR)
- 28" sliding rail. (Remer 317S-CR)



Rendino


Shower Faucet

Remer SFR7

Nameek's One-Year Limited Warranty

See website for warranty information details.

Color/Finish Details



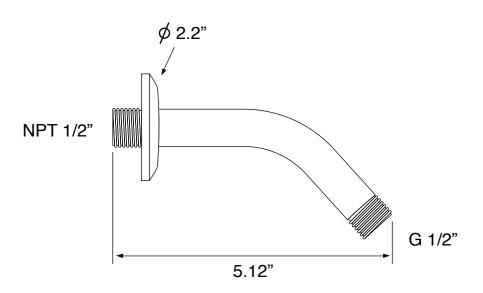






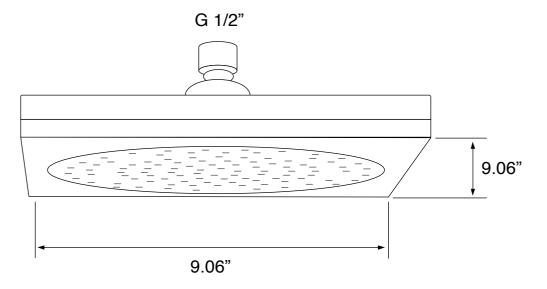
Shower Arm

Remer 342US-CR



Rain Shower Head

Remer 356S



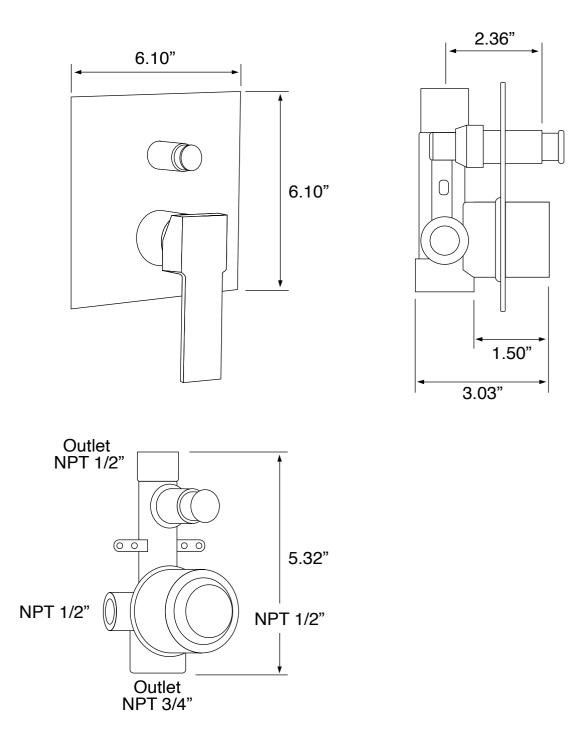




Remer SFR7195 Shower Faucet

Shower Valve (Trim + Rough-in Valve)

Remer Q09US-CR



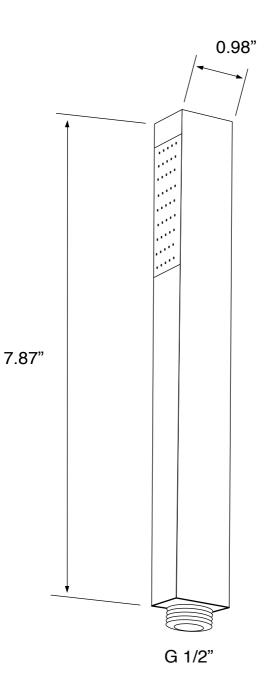




Remer SFR7195 Shower Faucet

Hand Shower

Remer 317SS-CR

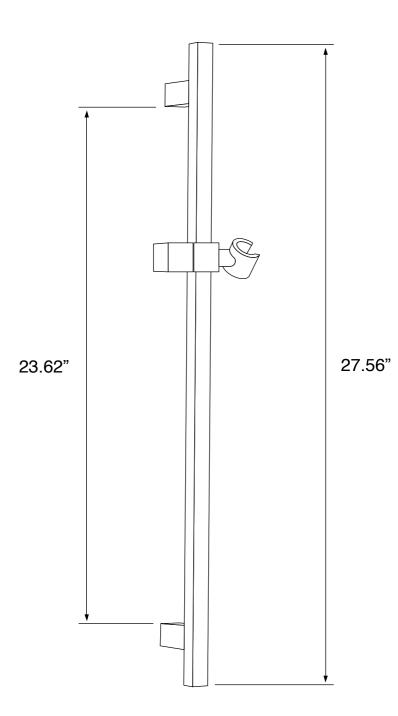








Sliding Rail Remer 317S-CR



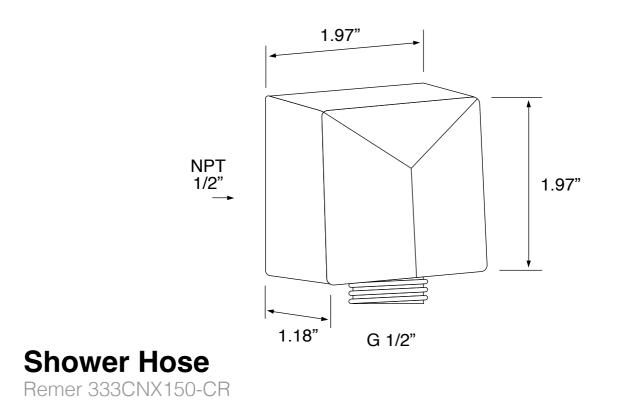


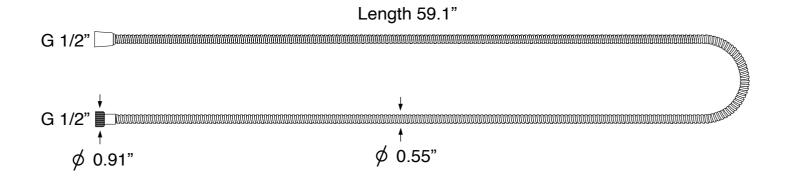




Water Connection

Remer 309SUS-CR





NAMEEK'S





Technical Information

Shower head size:	9.06"
Shower head type:	Rain
Pivoting shower head:	Yes
Shower arm length:	5.12"
Rough-in included:	Yes
Material:	Brass
Cartridge type:	Pressure balance Ceramic disc technology
Hand shower functions:	Wide

Notes

This item is recommended to be installed by a licensed plumber or professional only. Please ensure to observe all local and building code requirements. Shut off water supply prior to installation.

Includes mounting hardware.

