NAMEEK'S



Features

- · Solid brass rough-in valve included.
- 8" rain shower head.
- 2-way concealed diverter (2 water outlets).
- Pressure balance cartridge.
- Ceramic disc technology.
- · 2-function hand shower.
- 37" sliding rail included.
- 1/2" NPT inlets and outlets (compatible with US plumbing connections)

Installation

Ceiling mounted/ wall mounted installation.

Included Pieces

- Ceiling shower arm with flange. (Remer 347N30US-CR)
- 8" rain shower head. (Remer 356MD20)
- 2-way shower diverter with rough-in valve. (Remer K09-CR)
- Multi-function hand shower. (Remer 319MO)
- Flexible shower hose. (Remer 333CNX150-CR)
- Water connection. (Remer 309LUS-CR)
- 37" sliding rail bracket. (Remer 319D)



Nameek's One-Year Limited Warranty

See website for warranty information details.

Color/Finish Details

Color Code Description

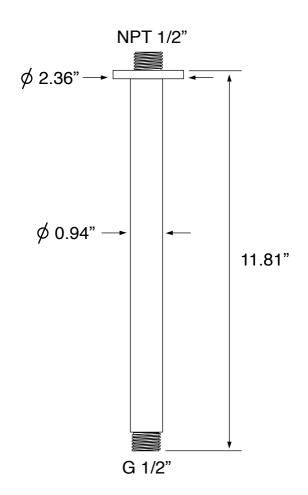
CR Polished Chrome



Shower Faucet

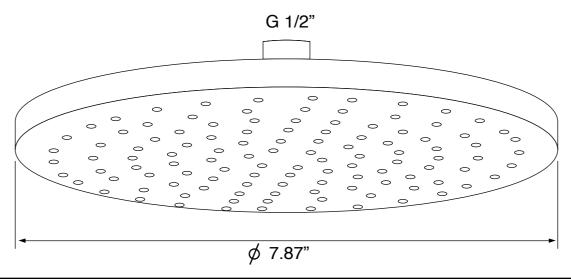
Shower Arm

Remer 347N30US-CR



Rain Shower Head

Remer 356MD20



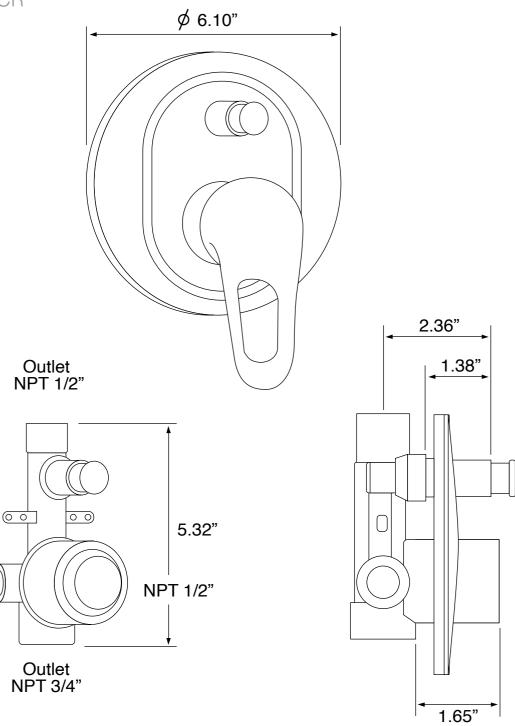
USA/Canada: 215.256.4197

Nameek's reserves the right to make revisions without notice to product specifications. For more information, go to www.nameeks.com



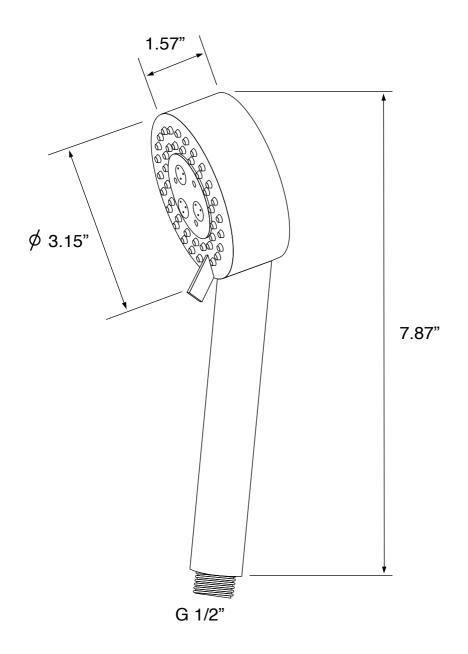
Shower Valve (Trim + Rough-in Valve)

Remer K09-CR

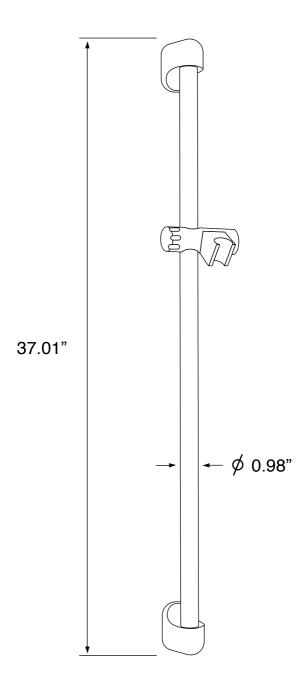


Hand Shower

Remer 319MO

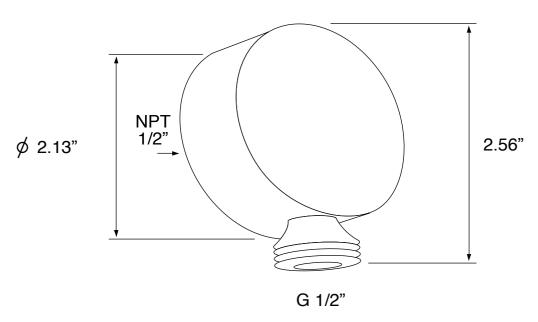


Sliding Rail Remer 319D



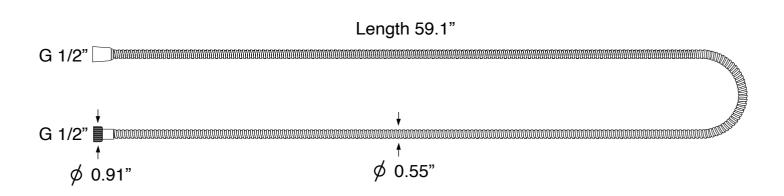
Water Connection

Remer 309LUS-CR



Shower Hose

Remer 333CNX150-CR



NAMEEK'S



Technical Information

Shower head size: 7.87"

Shower head type: Rain

Pivoting shower head: Yes

Shower arm length: 11.81"

Rough-in included: Yes

Material: Brass

ABS

Cartridge type: Pressure balance

Ceramic disc technology

Hand shower functions: Wide

Massage

Notes

This item is recommended to be installed by a licensed plumber or professional only. Please ensure to observe all local and building code requirements. Shut off water supply prior to installation.

Includes mounting hardware.

