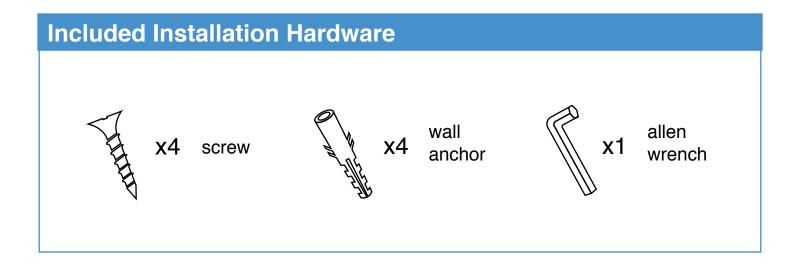
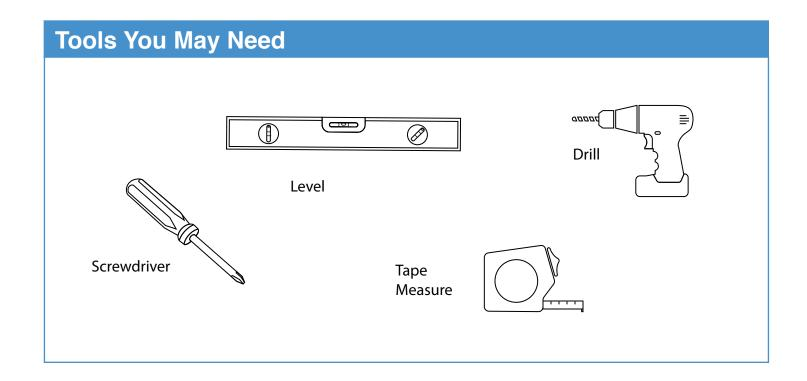
NAMEEK'S

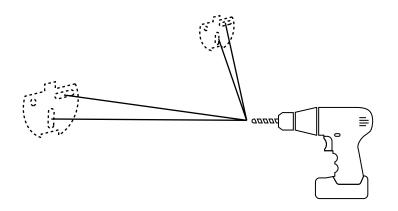
Installation Instructions

Wall Mounted Train Rack

Following these mounting instructions with the hardware included will be more than sufficient to support wall mounted installation.





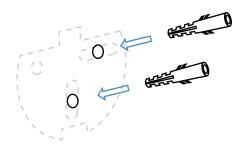


1. Drill Anchor Holes

Identify installation location. Mark mounting brackets on wall and drill holes the size of the anchors.

2. Install Anchors

Tap anchors into predrilled holes.



3. Mount Brackets

Mount brackets with screws.

4. Mount Train Rack

Install train rack over mounting bracket and tighten with allen wrench.

