SHOWER Pressure Balancing Shower System - Tub and Shower G-7280-LM37S

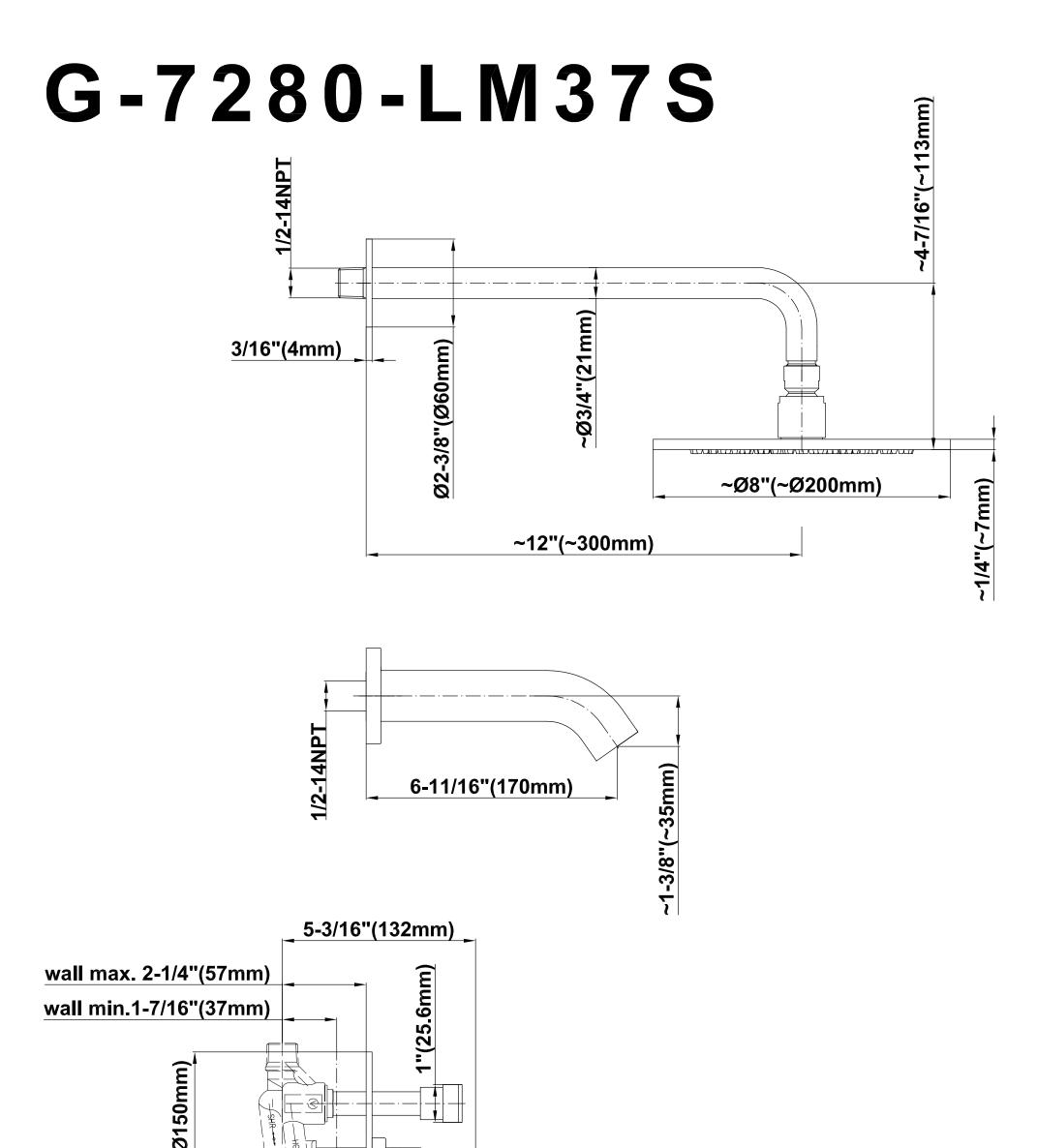


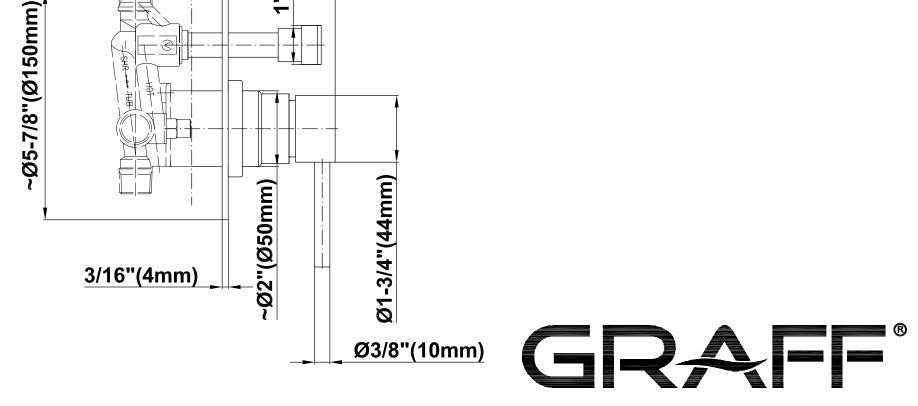




Information

- 1/2" pressure balance valve with diverter and trim
- 8" showerhead with 12" wall-mounted shower arm
- Showerhead features no-clog, easy-clean spray nozzles
- 6" contemporary tub spout
- Optional extension kit
- Showerhead flow rate \leq 1.8 max gpm
- ADA
- CALGreen





CUTTING EDGE DESIGN

SHOWER Concealed Pressure Balancing Valve Rough w/Diverter **G-7055**





Information

- Anti-scald protection
- 1/2" universal inlets/outlets with male threads
- Built-in service stops
- Push-button diverter
- For use with tub & shower configuration
- Supplied with protective plastic guard

Finishes



Unfinished Architectural Brushed Brass White



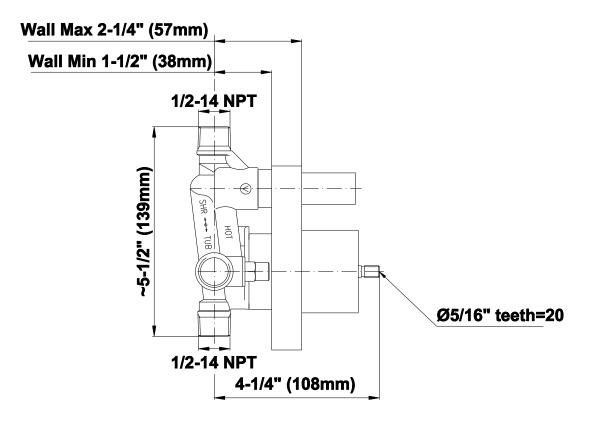


- Anti-scald protection
- 1/2" universal inlets/outlets with male threads
- Built-in service stops
- Push-button diverter
- For use with tub & shower configuration
- Supplied with protective plastic guard

Warranty

Limited lifetime warranty

For complete warranty information go to www.graff-faucets.com/en-nam/warranty



The measurements shown are for reference only. Products and specifications shown are subject to change without notice. Revised 06/2014. www.graff-faucets.com | phone: 800-954-4723





- Single metal lever handle
- Decorative trim plate
- Includes push-button diverter
- Use with G-7055 pressure balancing rough valve for shower and tub configurations
- To complete package, you must order rough valve
- ADA

Finishes





- Single metal handle
- Decorative trim plate
- Includes push-button diverter
- Use with G-7055 Pressure Balancing Rough Valve

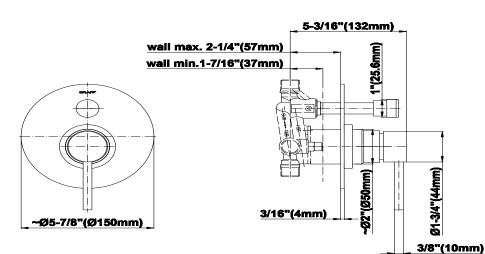
Code Compliance

ADA

Warranty

• Limited lifetime warranty

For complete warranty information go to https://www.graff-designs.com/en/info/faqs



Available Finishes

- Polished Chrome G-7080-LM37S-PC-T
- Polished Nickel G-7080-LM37S-PN-T
- Unfinished Brass*
 G-7080-LM37S-UB-T*
- Unfinished Brushed Brass*
 G-7080-LM37S-UBB-T*
- Matte Black*
 G-7080-LM37S-MBK-T*
- Architectural Black* G-7080-LM37S-BK-T*
- Architectural White* G-7080-LM37S-WT-T*
- Satin Nickel G-7080-LM37S-SN-T
- Olive Bronze*
 G-7080-LM37S-OB-T*
- Gunmetal*
 G-7080-LM37S-GM-T*
- OR'osa PVD* G-7080-LM37S-RG-T*
- Onyx PVD*
 G-7080-LM37S-OX-T*
- Polished Brass PVD* G-7080-LM37S-PB-T*
- Brushed Brass PVD* G-7080-LM37S-BB-T*
- Gold* G-7080-LM37S-AU-T*
- Brushed Gold* G-7080-LM37S-BAU-T*

*special order finish - call for availability

The measurements shown are for reference only. Products and specifications shown are subject to change without notice. Revised 03/2019. <u>www.graff-designs.com</u> | phone: 800-954-4723

GRAFF





- 1/4" thick
- 169 no-clog, easy-clean rubber spray nozzles
- Recommended use with ceiling shower arm
- Recommended for use at no more than 10 degrees tilt
- Showerhead flow rate \leq 1.8 max gpm
- CALGreen

Finishes







- 1/4" thick
- 169 no-clog, easy-clean rubber spray nozzles
- Showerhead flow rate ≤ 1.8 max gpm

Available Finishes

- Polished Chrome
 G-8449-PC
- Brushed Nickel
 G-8449-PN
- Polished Nickel G-8449-BNi
- Unfinished Brass* G-8449-UB*
- Steelnox G-8449-SN
- Olive Brass*
 G-8449-OB*
- Architectual Black with Chrome Accents* G-8449-PC/BK*
- Brushed Gold*
 G-8449-BAU

* Special order finish- call for availability

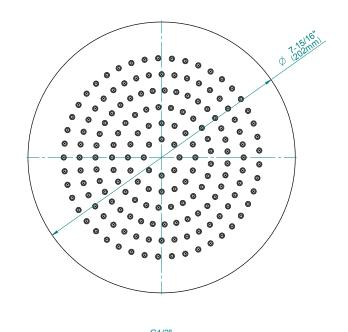
Code Compliance

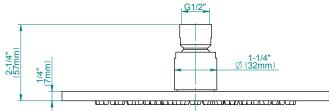
CALGreen

Warranty

Limited lifetime warranty

For complete warranty information go to www.graff-designs.com/en-nam/warranty





The measurements shown are for reference only. Products and specifications shown are subject to change without notice. Revised 12/2017
<u>www.graff-designs.com</u> | phone: 800-954-4723





- Includes arm and solid round flange
- 1/2" NPT male thread inlet
- For use with all showerheads

Finishes



Unfinished Architectural Brushed Brass White

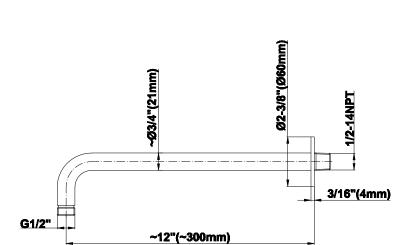


- Includes arm and round flange
- 1/2" NPT male thread inlet
- For use with all showerheads

Warranty

Limited lifetime warranty

For complete warranty information go to www.graff-designs.com/en-nam/warranty



GRAFF

Available Finishes

- Polished Chrome G-8503-PC
- Polished Nickel
 G-8503-PN
- Brushed Nickel G-8503-BNi
- Unfinished Brushed Brass* G-8503-UBB*
- Unfinished Brass*
 G-8503-UB*
- Matte Black*
 G-8503-MBK*
- Architectural Black*
 G-8503-BK*
- Architectural White* G-8503-WT*
- Steelnox (Satin Nickel)* G-8503-SN*
- Olive Brass*
 G-8503-OB*
- Gunmetal* G-8503-GM*
- Vintage Brushed Brass*
 G-8503-VBB*
- OR'osa PVD*
 G-8503-RG*
- Brushed OR'osa PVD* G-8503-BRG*
- Onyx PVD* G-8503-OX*
- Brushed Onyx PVD*
 G-8503-BOX*
- Polished Brass PVD* G-8503-PB*
- Brushed Brass PVD* G-8503-BB*
- 24K Brushed Gold* G-8503-BAU*
- 24K Gold* G-8503-AU*
- Gunmetal Distressed* G-8503-GMD*

* Special order finish- call for availability

The measurements shown are for reference only. Products and specifications shown are subject to change without notice. Revised 10/2019
<u>www.graff-designs.com</u> | phone: 800-954-4723





- Includes spout ring
- 1/2" NPT female thread inlet
- Tub spout flow rate $\sim 19.8 \text{ gpm} @60 \text{ psi}$

Finishes





White





- Includes spout ring
- 1/2" NPT female thread inlet

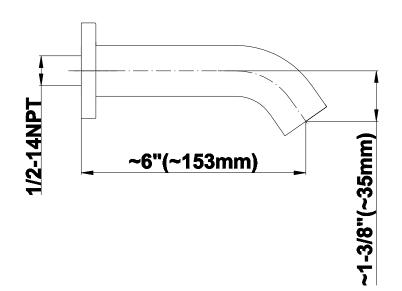
Available Finishes

- Polished Chrome G-8555-PC
- Steelnox® G-8555-SN
- Olive Bronze G-8555-OB
- Polished Nickel G-8555-PN
- Architectural Black[™] G-8555-PC/BK
- Architectural White G-8555-PC/WT

Warranty

• Limited lifetime warranty

For complete warranty information go to www.graff-faucets.com/en-nam/warranty



The measurements shown are for reference only. Products and specifications shown are subject to change without notice. Revised 07/2012. www.graff-faucets.com | phone: 800-954-4723