


Darby Robe Hook 15-51

Installation Instructions





• To read the installation instructions completely before beginning.

• To read all warnings, care and maintenance information.

Before beginning installation, check for any damage that may have occurred during transport. Note: Damage claims cannot be made during or after installation.



1 2 Image: Second second

4

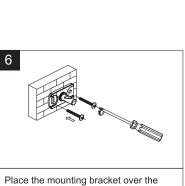
Drill 1/4" holes in marked locations.

hook

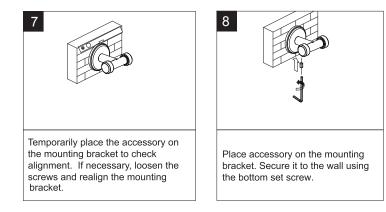
5

the fixed mounting bracket

Drive the wall anchors into the drilled holes with a Phillips screwdriver.



wall anchors. Secure it to the wall using the supplied screws.





Cleaning Instructions

Rinse away any traces of soap and gently dry with a clean, soft cloth after each use. Rinse completely with water and dry any overspray. This will maintain the finish and avoid water spotting.

To remove mineral deposits, use a 50/50 solution of white vinegar and water. Do not allow the solution to soak on the product.

Simichrome Polish® contains a protective film to enhance maintenance and is helpful in preventing water spot buildup. Follow instructions to ensure optimum results.

Never use an abrasive material such as a brush or scouring pad to clean the surface. The use of abrasive cleaners, cleansers or disinfectants will alter the surface finish and void the warranty.

Do not allow certain materials such as toothpaste, cologne, shaving cream, nail polish remover, vinegar, wine, drain and glass cleaners to remain on the surface. Prolonged contact will alter surface finishes and void the warranty.

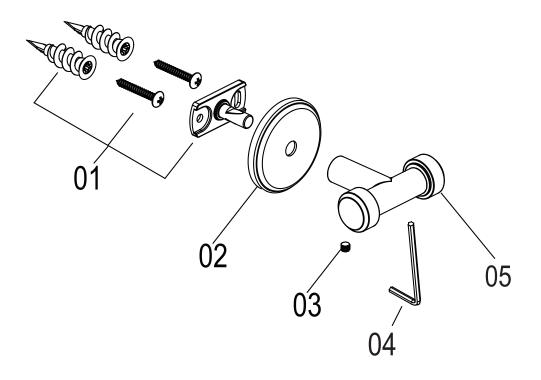
We DO NOT recommend using any household cleaners as many can cause damage to the finish. Please see the website for care instructions for specific finishes.

No.	Description	Part No.
1	Mounting Kit	12219
2	Flange	12201**
3	Set screw	12247
4	Allen Wrench	12231
5	Robe Hook Post	12217**

Replacement Parts

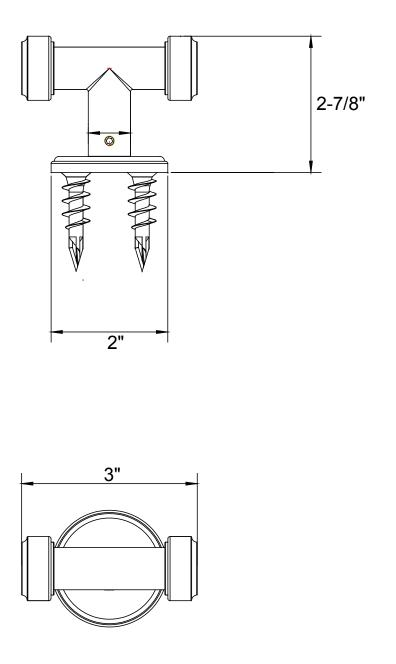
Note:

The suffixes of ** represents diffrent finishes





Installation Dimensions



Warranty - This Crosswater London product is covered by a limited lifetime warranty. For full details, terms and conditions please visit our website.For further information contact:Crosswater London, 393 Fortune Blvd., Milford, MA 01757www.crosswaterlondon.comToll free number: 844-XWATER-1 (844-992-8371)tel: 508-381-0433fax: 508-381-6068email: technical@crosswaterlondon.com