SUBMITTAL DATA SHEET

Dewatering Pumps Electric & DC Powered | Engine Driven

Cast Aluminum | High Pressure

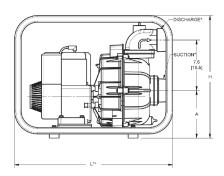


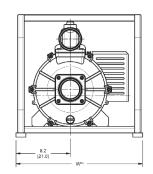
Model 02P5XHR

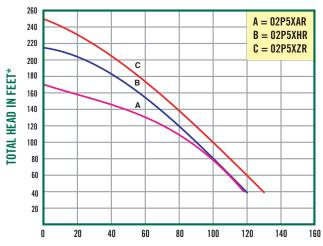
A.Y. McDonald cast aluminum self-priming portable engine driven pumps can provide for home fire protection with optional hose kit. These pumps are capable of developing 75 lbs. of pressure at 30 GPM. Available with a choice of standard and heavy-duty engines for gasoline and diesel fuel engines.

Unit is standard with die-cast aluminum housing, cast iron impeller, and built-in check valve. All models standard with EPDM elastomers & seals. A.Y. McDonald engine driven dewatering pumps are reliable, cost effective and low maintenance.

Use for fire protection or irrigation. For use with non-flammable liquids which are compatible with pump component materials.







CAPACITY IN US GALLONS PER MINUTE *CONVERT TO PSI, DIVIDE BY 2.31 | LIQUID WATER SPECIFIC GRAVITY 1.0

2" High Pressure Pumps

				Tank Size	Run Time		Ship Wt.					
Model No.	Curve	Driver Type & HP	Shaft Seal	(Gal/Lrt)	(Hours)	Mounting	(Lbs)	L**	W**	H**	Suct*	Disch*
02P5XAR	С	B&S CP650 6.5 HP Pro	EPDM / CAR / CER	0.87 / 3.3	1.3	Roll Cage	90	24	19.2	18.6	*2.00	*2.00
02P5XHR	В	Honda GX160, 5.5 HP	EPDM / CAR / CER	0.82 / 3.1	2.8	Roll Cage	90	24	19.2	18.6	*2.00	*2.00
02P5XZR	Α	Hatz Diesel 5 HP	EPDM / CAR / CER	0.79 / 3.0	2.7	Roll Cage	110	24	19.2	18.6	*2.00	*2.00

Model	Description	Wt.
02S5HK	High Pressure Hose Kit	40

(Use accessories multiplier)

(*) Standard NPT (male) pipe thread.

(**) This dimension may vary due to motor manufacturer's specifications. Dimensions are in inches.

NOTE: Dimensions are in inches and have a tolerance of $\pm 1/8$ ".



2" High Pressure Hose Kit

2" High Pressure Hose Kit with 20 ft. 2" suction and 100 ft. 1 1/2" high pressure (100 PSI) discharge hose, (1) 1 1/2" fire nozzle, 1 1/2" x 2" adapter and hose wrench.

SUBMITTAL INFORMATION

- Available with Briggs & Stratton, Honda gasoline, or Hatz diesel Engines.
- 2" suction and discharge port sizes
- Discharge port rotates in 90° Increments
- Maximum flow/head: 130 GPM/108 PSI
- Maximum lift up to 26'

- One tool serviceability
 - Suction strainer included
 - Optional high pressure hose kit
 - Optional wheel kit
- EPDM / CAR / CER shaft seal
- Maximum temperature 180°

NO-LEAD: The weighted average of the wetted surface of this no-lead product contacted by consumable water contains less than one quarter of one percent (0.25%) lead.



A.Y. McDonald Mfg. Co. P.O. Box 508

Dubugue, IA 52004-0508

Toll Free: 1-800-292-2737 Fax: 1-800-832-9296

Hours: 7:00 a.m. - 5:00 p.m., CST

sales@aymcdonald.com www.aymcdonald.com

3-2020

A.Y. McDonald considers the information on this assembly drawing correct when published. Item and option availability, including specifications, are subject to change without notice.

Submitted by: