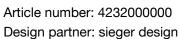


A form

Technical data sheet



Washstands WT.MC800H.R





Features

Description WT.MC800H.R
Article number 4232000000
Standard colour White

Special surfaces White easy-clean (XXXX XXX 400)
White antibacterial (XXXX XXX 401)

Construction with faucet hole, with overflow

Special versions without faucet hole, without overflow, special- or matt colour

Dimensions 31 1/2 x 17 7/8" x 6 1/4"

Material Glazed steel
Net weight 22.71 lbs

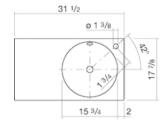
Installation for wall connection


Accessoires Bottle trap Sl.2, Bottle trap Sl.3, Angle valve cover EV.3, Drain valve VT.1,

Towel rail in front HTH.800.1, Towel rail right HTH.320.R1

Faucet information Optimum point of impact approx. 5 1/8 – 7 1/2" from centre of faucet hole.

Faucets with a vertical outlet and an aerator provide the optimum flow of water onto the surface below (angle of impact: 90°).





Text for invitation to tender

Washstand, rectangular, $31 \frac{1}{2} \times 17 \frac{7}{8}$ ", round basin on the right, glazed inside and outside, height $6 \frac{1}{4}$ ", with faucet hole and overflow, including fixing set and overflow set

Brand: Alape

Model: WT.MC800H.R