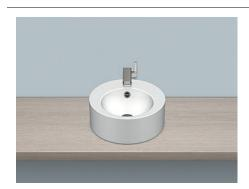


A form

Technical data sheet



Sit-on basins AB.K400H.2

Article number: 3004200000 Design partner: sieger design



Features

Description AB.K400H.2
Article number 3004200000
Standard colour White

Special surfaces White easy-clean (XXXX XXX 400)
White antibacterial (XXXX XXX 401)

Construction with faucet hole, with overflow

Special versions without overflow, 3 drill holes, drill hole for lotion dispenser, special- or matt

colour

Dimensions 15 3/4" ø x 6 1/8"

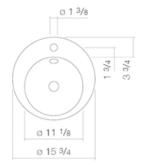
Material Glazed steel


Net weight 8.16 lbs

Installation for installation on counter tops

Accessoires Bottle trap SI.2, Bottle trap SI.3, Angle valve cover EV.3, Drain valve VT.1 Faucet information Optimum point of impact approx. 4 3/8 – 5 1/2" from rear edge of basin.

Faucets with a vertical outlet and an aerator provide the optimum flow of water onto the surface below (angle of impact: 90°).





Text for invitation to tender

Sit-on basin, round, 15 3/4" ø, height 6 1/8", glazed, with faucet hole and overflow, including installation kit and overflow set

Brand: Alape Model: AB.K400H.2